



# **SCHOOL CLIMATE IN**

## **ILLINOIS**

Findings from the GLSEN 2017 National School Climate Survey demonstrate that Illinois schools were not safe for most lesbian, gay, bisexual, transgender, and queer (LGBTQ) secondary school students. In addition, many LGBTQ students in Illinois did not have access to important school resources, such as an LGBTQ-inclusive curriculum, and were not protected by supportive and inclusive school policies.

FACT: The vast majority of LGBTQ students in Illinois regularly (sometimes, often, or frequently) heard anti-LGBTQ remarks (Fig. 1). Some also regularly heard school staff make homophobic remarks (16%) and negative remarks about someone's gender expression (36%).

**FACT:** Most LGBTQ students in Illinois experienced anti-LGBTQ victimization at school (Fig. 2). They also experienced victimization at school based on religion (21%), disability (23%), and race/ethnicity (24%). Most never reported the incident to school staff (56%). Only 35% of students who reported incidents said it resulted in effective staff intervention.

Figure 1. Hearing Anti-LGBTQ Remarks from Students in Illinois Schools (percentage of LGBTQ students hearing remarks regularly)

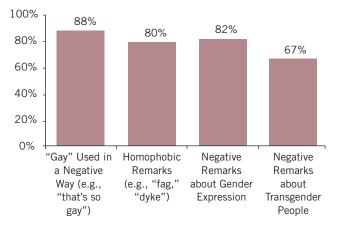
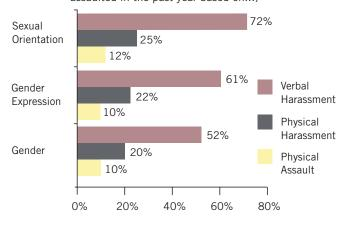


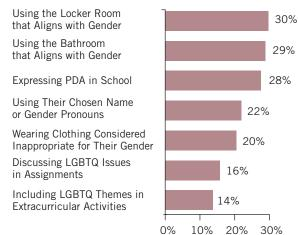
Figure 2. Anti-LGBTQ Harassment & Assault in Illinois Schools (percentage of LGBTQ students harassed or assaulted in the past year based on...)



FACT: Many LGBTQ students in Illinois reported discriminatory policies or practices at their school (Fig. 3). Nearly 3 in 5 (59%) experienced at least one form of anti-LGBTQ discrimination at school during the past year.

- In Illinois, over 1 in 4 LGBTQ students (29%) and half of transgender students (49%) were unable to use the school restroom aligned with their gender. Additionally, approximately 1 in 4 LGBTQ students (22%) and nearly 2 in 5 transgender students (38%) were prevented from using their chosen name or pronouns in school.
- More than one-fourth of LGBTQ students (28%) in Illinois were disciplined for public displays of affection (PDA) that did not result in similar action for non-LGBTQ students.
- LGBTQ students in Illinois experienced other forms of school discrimination (not in Fig. 3): being unable to form a GSA (13%), being unable to wear LGBTQ-supportive apparel (11%), being prevented or discouraged from playing school sports due to an LGBTQ identity (10%), being unable to bring a samegender date to a school dance (10%), and being disciplined at school for identifying as LGBTQ (4%).

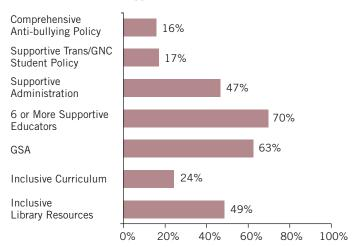
Figure 3. Anti-LGBTQ Discrimination in Illinois Schools (percentage of LGBTQ students that were prevented from...)



#### FACT: Many LGBTQ students in Illinois did not have access to in-school resources and supports (Fig. 4).

- Fewer than 1 in 5 (16%) attended a school with a comprehensive anti-bullying/harassment policy that included specific protections based on sexual orientation and gender identity/expression. Fewer than 1 in 5 (17%) had a policy or official guidelines to support transgender or gender nonconforming (trans/ GNC) students.
- Fewer than half (47%) reported that their school administration was somewhat or very supportive of LGBTQ students.
- Nearly all (98%) could identify at least one school staff member supportive of LGBTQ students (not in Fig. 4), but fewer (70%) could identify 6 or more supportive school staff.
- Only 1 in 4 (24%) were taught positive representations of LGBTQ people, history, or events ("inclusive curriculum"). Only 1 in 10 (10%) reported receiving LGBTQ-inclusive sex education at school (not in Fig. 4).

Figure 4. Availability of LGBTQ-Related Resources & Supports in Illinois Schools



#### RECOMMENDATIONS

School-based supports such as supportive and inclusive school policies, school personnel who are supportive of LGBTQ students, GSAs, and LGBTQ-inclusive curricular resources can positively affect school climate for LGBTQ students. Findings from the 2017 National School Climate Survey demonstrate that students attending schools with these resources and supports report more positive school experiences, including lower victimization and absenteeism and higher academic achievement.

Given the high percentages of LGBTQ students in Illinois who experience harassment at school and the limited access to key resources and supports that can have a positive effect on their school experiences, it is critical that Illinois school leaders, education policymakers, and other individuals who are obligated to provide safe learning environments for all students take the following steps:

- Implement supportive and inclusive school policies, such as comprehensive anti-bullying/harassment and supportive transgender and gender nonconforming student policies;
- Support GSAs:
- Provide professional development for school staff on LGBTQ student issues; and
- Increase student access to LGBTQ-inclusive curricular resources.

These actions can move us toward a future in which all students in Illinois will have the opportunity to learn and succeed in school, regardless of sexual orientation, gender identity, or gender expression.

### To learn more about GLSEN and to get involved, visit glsen.org or contact glsen@glsen.org.

**ABOUT THE RESEARCH** In 2017, GLSEN conducted the tenth National School Climate Survey, a biennial survey of the experiences of LGBTQ youth in U.S. secondary schools. The national sample consisted of 23,001 LGBTQ students from all 50 states, the District of Columbia, and all 5 major U.S. territories. A total of 869 respondents were attending schools in Illinois. The Illinois sample was majority White (69%), 17% Hispanic/Latinx, 6% Multiracial, 5% Black/African American, 3% Asian/South Asian/Pacific Islander, < 1% Arab/Middle Eastern, and < 1% Native American. The gender composition was 53% cisgender, 26% transgender, 11% genderqueer, and 10% another gender (e.g. questioning, genderfluid). Most (93%) attended public schools. The school community makeup was 29% rural/small town, 52% suburban, and 19% urban. The results reported for Illinois had a margin of error of +/- 3%.

For the full 2017 National School Climate Survey report or for any other GLSEN research, go to glsen.org/research.

Follow @GLSENResearch on Twitter.

Suggested citation: GLSEN. (2019). School Climate in Illinois (State Snapshot). New York: GLSEN.

 ${\tt GLSEN}\ is\ the\ leading\ national\ education\ organization\ focused\ on\ ensuring\ safe\ schools\ for\ all\ students.$ 

© GLSEN 2019

